

# **Eco600h Home Lift**

The Personal lift

Electric, ecological, exclusive.











# Eco600h

#### Technology

Low energy consumption Noiseless, class-leading Carrying capacity of 400 kg, without counterweight MRL Machine Room-Less

#### Safety

In case of power failure, back to the floor automatically Infrared barriers

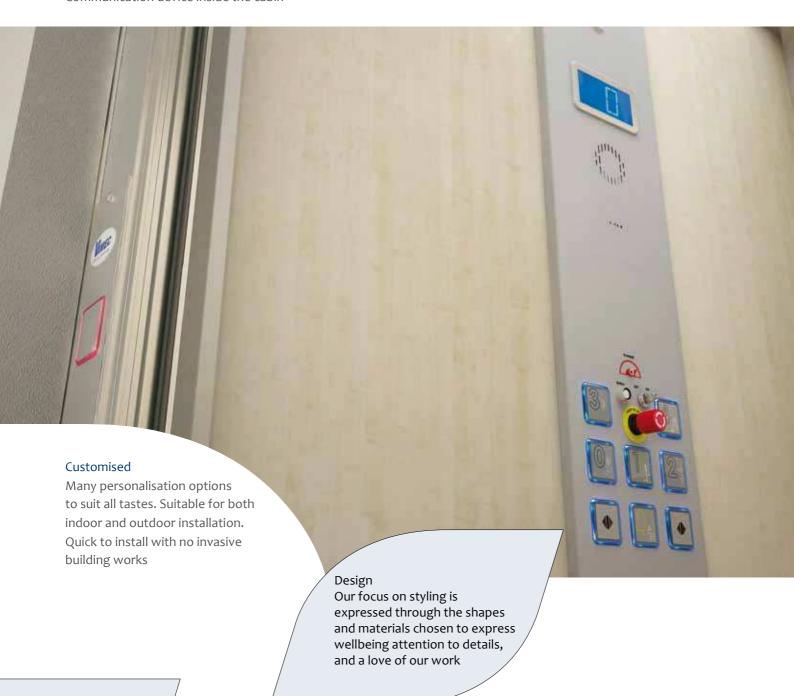
Communication device inside the cabin

#### Ecological

Without hydraulic oil Manufacturing process with waste materials for recycling

**Premier** 

www.premierplatformlifts.co.uk





Quality
In Premier Platform Lifts products,
quality means substance: reliability,
quiet operation, user-friendly
technology




#### Experience

Premier platform Lifts are the market leaders, and have been designing and building tailor-made installations to improve quality of life for all access needs, both in the home and in public buildings, for many years.



# **CABIN PLATFORM COLOURS**

### **SUPPORTING STRUCTURES**



Premier Platform Lifts offer you many customisation options, starting from the walls of the cabin, available in different finishes & colours, through the platforms, in fine materials in a variety of shades. A wide choice of structure finishes are available to provide the best match with the surrounding colours and environment.

# **ACCESSORIES DOORS**



Double hinged, in glass, for an elegant, stylish effect



Panoramic hollow veneered




#### **Door Finishes.**

Standard finish - RAL 7040

Alternative finishes - RAL 1013 or RAL 9023.

Special door finishes available in any colour from the RAL range.



RAL 7040 Standard



RAL 1013



RAL 9023



Special RAL




Panoramic, in aluminium; lightness at hand



Hollow veneered with Vision Panel





Infrared sensors all around the perimeter for entry/exit from the cabin, to guarantee full safety.



# **ACCESSORIES CONTROL PANELS**



On-board control Panel

- **A)** LCD display with travel indicator
- B) Telephone speaker
- **C)** Dark blue backlit buttons with Braille
- **D)** I-button, for electronic access control
- E) Alarm button

The technological content and choice finishes make the cabin a pleasant place to be, with comfort and safety, at all times.



Floor control panel

- **A)** LCD display with travel indicator
- **B)** Call button: green when lift is free, red when busy
- **C)** I-button, for electronic access Control

## **Cabin lighting**

LED bar standard 2 led lamps



# Eco600h Traction Lift The right choice, the choice of taste

Eco6ooh lift gives added value to all homes through simple tailor-made installations, both indoors and out. Available in versions from two to five floors, it is an ideal system both for renovation projects and for new buildings: no masonry works are required.

#### Convenient, effortless

Quiet and discreet, it is absolutely convenient even for transporting the shopping, child buggies, and any other heavy or bulky item from one floor to another within the home. With the Eco6ooh, getting around the house could not be easier.

#### Customisable

You and your home deserve a lift which is tailored to suit you not only in its functions but also in its design and personalised finishes; the colours and trims available ensure your Easy Living is just as you want it, the perfect match for its context and your taste.

#### Reliable

Premier Platform Lifts technology guarantees you a product at the state of the art from every point of view. Our comprehensive warranty allows you to cut servicing costs and enjoy all the benefits of quality construction.











The Eco6ooh lift has state of the art structures in terms of strength, versatility and design.

These structures can be customised with different types of glass panelling to suit installations of all kinds, with tailormade versions and installations even in particularly difficult contexts.

A Premier outdoor lift never requires invasive building works: installation is completed quickly and with great care, thanks to a network of skilled installers always up to date with the latest products and techniques.

#### **TECHNICAL DATA**

The Eco6ooh technical package has parameters and functional requirements of the highest order.

#### Eco6ooh is a unique elevator:

- Environmentally friendly-electric lift compliant with the requirements of the Machinery Directive 42/2006
- In the event of a power failure automatically returning to the floor
- Without counterweight, direct unique belt drive system
- MRL Machine Room-Less

Eco6ooh traction cabin elevator	
Capacity	up to 400 kg
Maximum travel	5 stops (about 14,6 m)
Speed	0.15 m/sec

- Load-bearing roof (120 kg)
- · Safety stop in the pit with electronic monitoring and visual flashing alarm with manual reset
- Mechanical safety lock in the headroom with surveillance (electric lock)
- O.S.G. Over Speed Governor: a speed limiter
- · Loose control drive belts with electric monitoring and shutdown
- O.L.C. Over Load Control: Lock and load control equipment
- In case of power failure, electric emergency operation (Battery 36-Volt)
- Easy maintenance directly inside the cabin by moving the control panel

#### **INSIDE THE CABIN:**

- Infrared barriers on each side of door opening for safe operation
- Device of communication with outside the cabin
- Over Load indicator
- 50 x 50 mm buttons with mechanical shutter and indication of the floor in addition to standard Braille
- On board controls height compliant to EN81-41
- Illuminated buttons (with colour identification of the function)
- Emergency Button
- "Energy saving" LED Bar lights
- On board push-button panel with dead-man's controls-always equipped with infrared photocells barriers
- "Constant pressure" operation in cabin, with simple touch calling at floors

#### **GENERAL FEATURES**

- Drive system and at-the-ground control
- Single, Through and Adjacent configurations
- Drive motor 1.5 kW three-phase 220 V 50 Hz
- Single-Phase Inverter Control In / Out Phase 2.2 kW
- Electric Traction Belt Drive
- Arrival and departure with soft start/stop system
- Voltage supply 24 V DC
- Mechanical key enabling on-board keypad
- No. 6 accesses maximum
- No. 2 accesses to the floor maximum
- Electrical Safety Locks
- On floor controls with "Simple touch"
- 120 mm pit 140 mm with supporting structure
- Technical Dimensions (engine, belts) 310 mm
- Headroom minimum standard 2450 mm
- Bespoke platform sizes, almost any size available
- N ° 10 standard platform sizes available:
- 3 Standard: 1440 x 1170 1400 x 1100-1250 x 1000
- Option No. 8: 900 x 900 900 x 1250-1000 x 1400 -1000 x 1250 - 1100 x 1400-1250 x 900 to 1250 x 1250-1400 x 1000

#### **OPTIONS**

- I-button (electronic key) to manage independent accesses
- Voice announcer to the incoming floor
- Gong to the incoming floor
- Auto dialer with 5 numbers in memory
- Display in the car
- Display on the floor control panel
- Handle for use in public places and for people with disabilities
- One leaf motorised doors
- Horizontal Mirror
- Vertical mirror

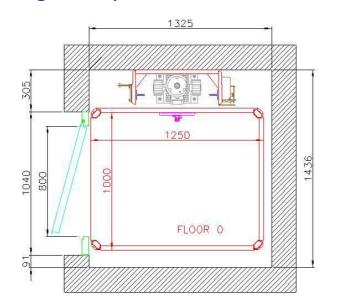
#### STANDARD CONFIGURATION

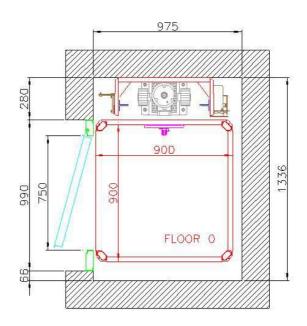
- Cabin with "colour series" grey walls (alternative choices: Beige, Red, Blue, Maple, Cherry)
- Platform "Rubber series" with grey stamps
- On-board and on the floor 50 mm buttons with Braille, without display
- · "Energy Saving" with LED bar ceiling
- Hollow veneered doors with window RAL 7040

# DIMENSIONS AND OVERALL SPACE REQUIREMENTS

## **MASONRY SHAFT**

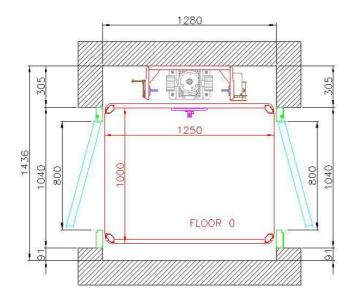
# Single Entry/Exit

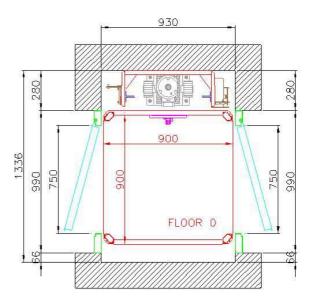




Typical 2 Stop, Single Entry

# Through Entry/Exit

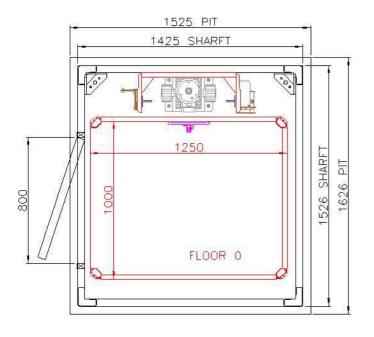


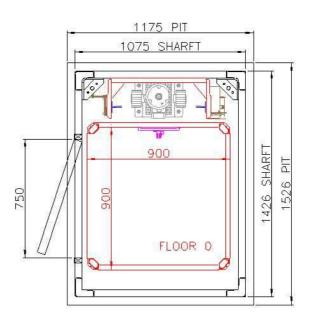


Typical 2 Stop, Through Entry

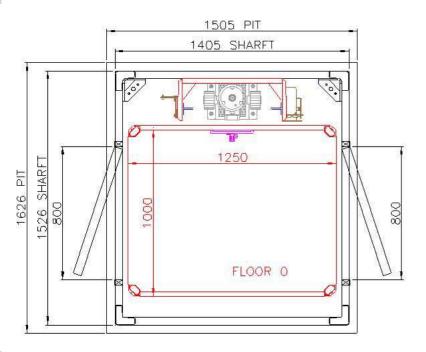
#### **SELF SUPPORTING STRUCTURE**

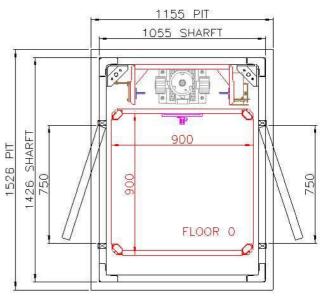
# Single Entry/Exit





# Through Entry/Exit










Premier Platform Lifts Limited 120 Bath Road, Harlington, Heathrow UB3 5AN

Telephone: 0203 355 0523

Fax: 0203 411 6770

Web: <a href="mailto:www.premierplatformlifts.co.uk">www.premierplatformlifts.co.uk</a> Email: <a href="mailto:info@premierplatformlifts.co.uk">info@premierplatformlifts.co.uk</a>





#### **Guaranteed product**

The Eco700 elevator by Premier Platform Lifts is guaranteed for 12 months from the date of final commissioning.

#### PSP: at partners' service

Partner Support Program: A Manufactures exclusive for its partners, aiming to supply each of them, all over the world, with a series of personalised tools for developing their business and offering the end user a better and more comprehensive service. This programme includes an introduction to the concepts of "accessibility", specific classroom training courses and training in the field for sales staff and engineers, analysis and assistance for the development of the most appropriate market strategies, and backup for the organisation of seminars (e.g. for architects, civil engineering firms, etc.) and for participation at trade fairs. Close cooperation with its partners guarantees constant improvement of its degree of knowledge of the various markets and thus of their varying needs in terms of accessibility, which translates into the design of suitable products. All oriented towards better management of customer relations, and the achievement of full customer satisfaction.